

WIH200

Single Light-Duty Induction Range





MAIN FEATURES

- Induction cooking: fast, safe and efficient
- Easy-touch controls for adjusting power settings
- 10 power settings
- Cooking temperature reaches up to 450°F/232°C
- Accepts minimum pan size of 4 inches in diameter, cooking surface 11.5" x 11.75"
- 3-hour digital timer
- Durable tempered glass surface
- Stainless steel top-housing construction
- Compatible cookware and no-pan detection
- Lightweight and portable countertop cooking surface
- Limited One-Year Warranty

CAUTION: Do not place cooktop on stainless steel or metal surfaces during use. Due to the induction method of heat transfer, certain metallic surfaces will become hot and could damage the cooktop base. Surfaces under the cooktop may become hot during and after use. DO NOT touch surfaces. Keep metal utensils away from unit, as they may heat up.

ELECTRICAL

Voltage: 120

Frequency: 50/60 Hz

Watts: 1800

Amps: 15

Plug Type: NEMA 1-15P (I)

Cord Length: 4 feet







SALES FEATURES

Gain the speed and efficiency of induction cooking with this high-performance range. Designed with easy-touch controls with 10 power settings and a 3-hour digital timer, it cooks to perfection at up to 450°F/232°C. The tempered glass surface features an 11.5" X 11.75" cooking area, and stainless steel housing assures sturdy construction. Lightweight and portable, the range conserves countertop space while delivering quick, dependable results.









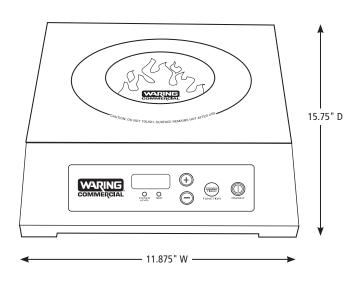


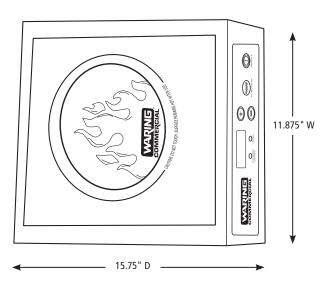


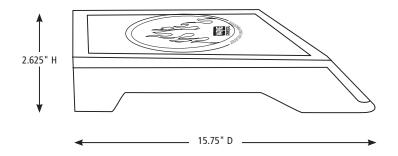


©2022 Waring Commercial 314 Ella T. Grasso Avenue., Torrington, CT 06790 Tel. 800-492-7464 • Fax 860-496-9008

DIMENSIONS







Out of Box Weight: 6.135 lbs.

ORDERING INFORMATION	#STD. PKG.	GIFTBOX WEIGHT	CUBIC FEET	BOX DIMENSIONS L X W X H	UPC	CASE PKG.	MC WEIGHT	MC DIMENSIONS L X W X H	MBC
WIH200 – Single Light-Duty Induction Range	1	7.45	0.639	18" 13.625 " 4.5"	040072081620	4	31.25	18.875" x 14.25" 18. 75"	10040072081627

