STEAM



SL & ST SERIES DIRECT STEAM FULLY JACKETED KETTLE



Model SL80







SPECIFICATIONS

Direct steam fully jacketed stationary kettle. Kettle is mounted on 2" diameter legs with adjustable flanged feet. The kettle liner is constructed out of 316 Series stainless steel. Spring assist hinged stainless steel cover with condensate ring and drop down lift handle with heavy duty pivot assembly that includes a yolk style mount with tie bar. The dish shaped interior bottom is sloped to the front for a smooth product flow through a mounted, tapered, 2" plug type food product draw-off valve. Draw-off includes opening strainer. Graduated measuring rod. 15 PSI relief valve, vacuum relief valve, main and simmer steam supply valves. Steam pressure gauge and thermostatic steam trap all mounted and interconnected ready for final connections.

UL listed. Classified by UL to NSF Standard #4. Meets ASME code.

| ☐ SL80 | 80 gallons | 303 liters |
|---------|-------------|------------|
| ☐ ST100 | 100 gallons | 379 liters |
| ☐ ST125 | 125 gallons | 473 liters |
| ☐ ST150 | 150 gallons | 568 liters |

STANDARD FEATURES

- Kettle fully steam jacketed.
- Mounted on stainless steel 2" diameter legs with adjustable flange feet.
- 316 Series stainless steel jacket liner.
- Spring assist hinged stainless steel cover with condensate ring and drop down lift handle with heavy duty pivot assembly that includes a yolk style mount with tie bar.
- Kettle interior bottom sloped to front for smooth product flow through a mounted, tapered, plug type food product draw-off valve of standard 2" diameter.
- Draw-off opening strainer.
- Graduated measuring rod.
- Faucet bracket.
- 15 PSI relief valve.
- Vacuum pressure relief valve.
- Main and simmer steam supply valve.
- Steam pressure gauge and thermostatic steam trap all mounted and interconnected ready for final connection.

☐ Three inch compression tangent draw-off valve with

One year limited parts and labor warranty.

| 0 | b. | TI | 0 | N | S |
|---|----|----|---|---|---|
|---|----|----|---|---|---|

- perforated strainer.

 □ Security facility package.
 a. Security type fasteners with tack welds.
 b. Stainless steel step over draw-off valve with chain.

 □ Second year extended limited parts and labor warranty.

 ACCESSORIES (Packaged & Sold Separately)

 □ Perforated stainless steel triple basket assembly.
 □ Ball float trap.
 □ P.R.V. Pressure reducing valve.
 □ Clean-up kit, includes draw-off brush, clean-up brush and paddle scrapper with 40" handle.
 □ Stainless steel 48" whip.
 □ Heat deflector shield.
 □ (12") (18" double jointed) single pantry lead-free faucet.
- ☐ Double pantry washdown hose lead-free with vacuum breaker.

faucet with vacuum breaker.

☐ Double pantry pot filler lead-free with vacuum breaker.

□ (12") (18" double jointed) double pantry lead-free faucet.□ Double pantry washdown hose with 16" add-on lead-free



a division of ITW Food Equipment Group LLC

P.O. Box 696 Louisville, KY 40201 Toll-free: 1-800-814-2028 Local: 502-778-2791 Quote & Order Fax: 1-800-444-0602



SL & ST SERIES DIRECT STEAM FULLY JACKETED KETTLE

SERVICE CONNECTIONS:

(SS) Steam Supply: 3/4" NPT

(CR) Condensate Return: 1/2" NPT, 6.5" AFF

Water: Faucet location.

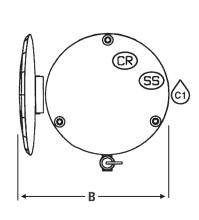
| STEAM FLOW RATE AT 15 PSIG AT THE KETTLE | | | | | | | |
|--|-----------|-------|-------------|-------|-----------|-------|--|
| | FAST BOIL | | MEDIUM BOIL | | SLOW BOIL | | |
| | lbs/hr | kg/hr | lbs/hr | kg/hr | lbs/hr | kg/hr | |
| 80 gallon | 179 | 87 | 127 | 58 | 96 | 44 | |
| 100 gallon | 191 | 81 | 143 | 65 | 110 | 50 | |
| 125 gallon | 224 | 102 | 179 | 81 | 138 | 63 | |
| 150 gallon | 269 | 122 | 215 | 98 | 165 | 75 | |

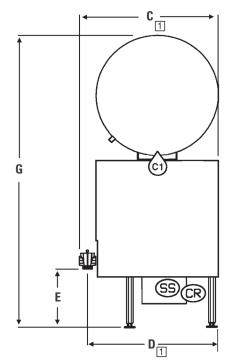
DIRECT STEAM DATA:

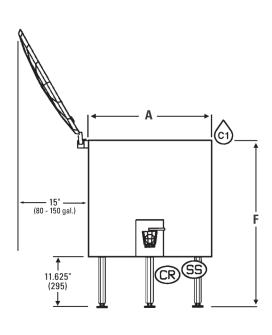
- 1. Maintain a steady 13 psi flow under operating conditions.
- 2. Have a minimum flow (see chart) of dry steam.
- 3. Be adequately trapped to provide dry steam. (See ball float trap.)

| BRIMFUL CAPACITIES: | | | | | | | |
|---------------------|---------|--------|--------|-------------|--|--|--|
| MODEL | GALLONS | QUARTS | LITERS | 4 OZ. SVGS. | | | |
| SL80 | 80 | 320 | 303 | 2560 | | | |
| ST100 | 100 | 400 | 379 | 3200 | | | |
| ST125 | 125 | 500 | 473 | 4000 | | | |
| ST150 | 150 | 600 | 568 | 4800 | | | |

Add 2" to "C" & "D" for 3" compression tangent draw-off valve.







| MODEL | CAPACITY | Α | В | С | D | E | F | G |
|-------|---------------------------|---|---------------------------------------|--|--|-------------|---------------------------------------|--------------|
| SL80 | 80 gallons 303 liters | 36 ¹ / ₂ (927) | 58 ¹ / ₂ (1486) | 41 ¹ / ₂ (1054) | 39 ¹ / ₂ (1003) | 13 (330) | 40 (1016) | 79 (2007) |
| ST100 | 100 gallons 379 liters | 36 ¹ / ₂ (927) | 58 ¹ / ₂ (1486) | 41 ¹ / ₂ (1054) | 39 ¹ / ₂ (1003) | 13 (330) | 45 (1143) | 84 (2134) |
| ST125 | 125 gallons 473 liters | 36 ¹ / ₂ (927) | 58 ¹ / ₂ (1486) | 41 ¹ / ₂ (1054) | 39 ¹ / ₂ (1003) | 13 (330) | 52 (1321) | 91 (2311) |
| ST150 | 150 gallons 568 liters | 36 ¹ / ₂ (927) | 58¹/₂ (1486) | 41 ¹ / ₂ (1054) | 39 ¹ / ₂ (1003) | 13 (330) | 58 ¹ / ₂ (1486) | 97 (2464) |



a division of ITW Food Equipment Group LLC

P.O. Box 696 Louisville, KY 40201 Toll-free: 1-800-814-2028 Local: 502-778-2791 Quote & Order Fax: 1-800-444-0602